
BATHROOM EXTRACTOR - WHITE FINISH

S-BE1 WH





Rangehood type	Ceiling / bathroom
Control	Switch
Speed settings	1
Ducting diameter	125mm
Extraction type	Onboard motor
Motor	Single Italian-made motor
Extraction	350m³/h
Filter	Aluminium
Lighting	N/A
Electrical requirement	10A
Dimensions (mm)	W350 x D350 x H210
Weight	10kg
Warranty	3 years (6 years when Sirius ducting is used)







FILTER

210

310

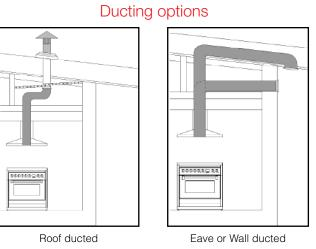
35Ó

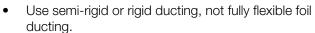


AIRFLOW



IN ITALY





- Fewer bends means a quieter and more powerful extraction.
- Extra 3 years warranty when Sirius ducting is used (total 6 years).
- See <u>support page</u> on Sirius website for installation videos and FAQs.

WARNING: technical specifications and product sizes can be varied by the manufacturer, without notice. Cut outs for appliances should only be by physical product measurements. The above information is indicative only.

Distributed by Arisit Pty Ltd

- 310 350 -

Ph: 1300 762 219 Fax: 03

11/2020